



UNIVERSITY OF CALGARY | Campus Security

YEARLY REPORT 2014



 Date Range:
 01/01/2014 - 31/12/2014

 Criteria:
 No Criteria Specified

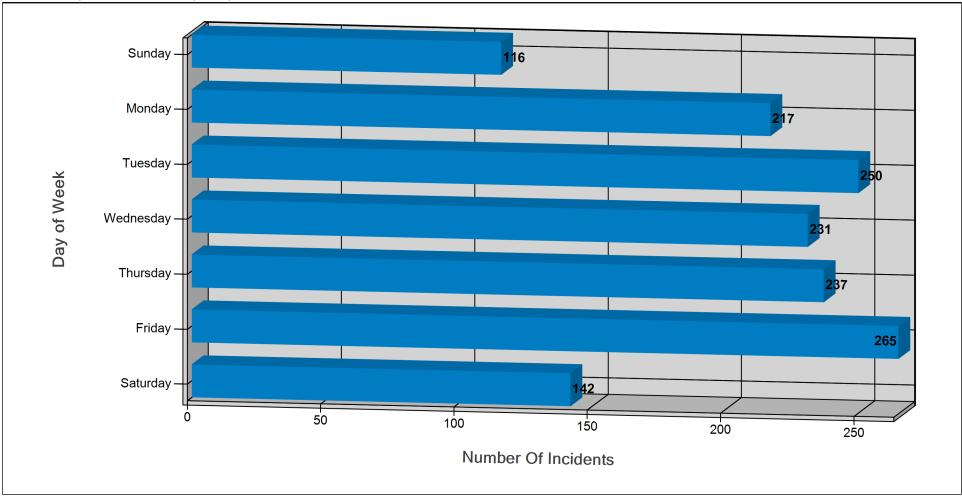
January -41 February -26 March -141 April – 153 May-80 Month June -84 July – 117 August -92 September -172 October 49 November -26 December 77 0 50 100 150 Number Of Incidents

Frequency Distribution by Month of Year

 Date Range:
 01/01/2014 - 31/12/2014

 Criteria:
 No Criteria Specified

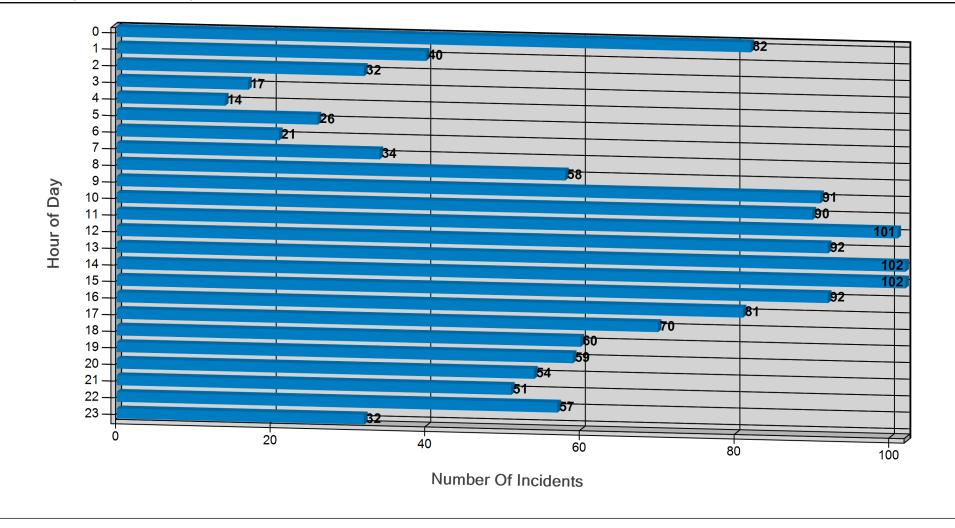
Frequency Distribution by Day of Week



 Date Range:
 01/01/2014 - 31/12/2014

 Criteria:
 No Criteria Specified

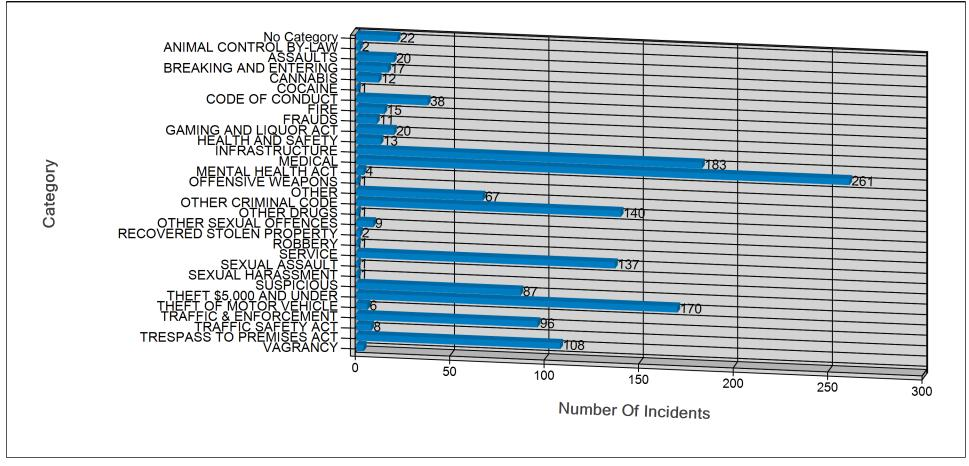
Frequency Distribution By Hour



 Date Range:
 01/01/2014 - 31/12/2014

 Criteria:
 No Criteria Specified

Number of Incidents by Category



 Date Range:
 01/01/2014 - 31/12/2014

 Criteria:
 No Criteria Specified

Number of Incidents by Class

