



UNIVERSITY OF CALGARY | Campus Security

YEARLY REPORT 2015



 Date Range:
 2015-01-01 - 2015-12-31

 Criteria:
 No Criteria Specified

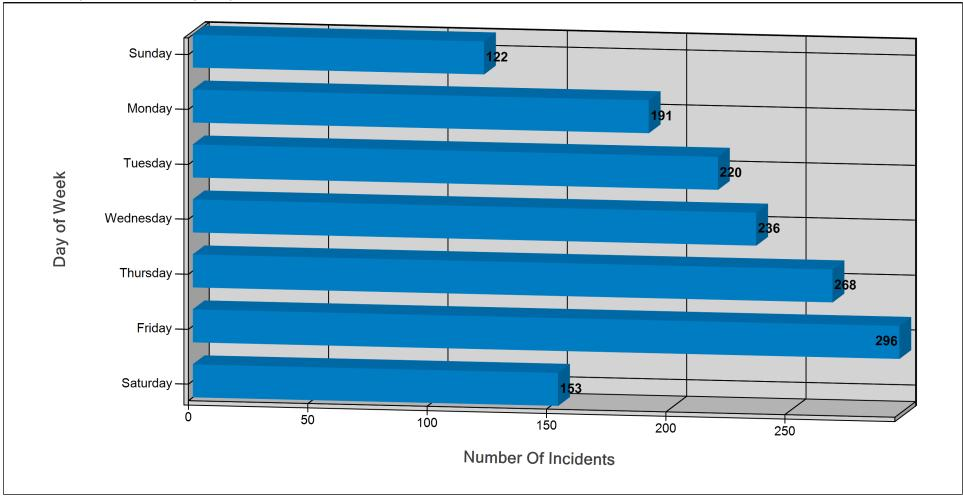
January -03 February -116 March -157 April – 41 May-92 Month June -101 July – 94 August -95 September -59 October 191 November -27 December 110 0 50 100 150 Number Of Incidents

Frequency Distribution by Month of Year

 Date Range:
 2015-01-01 - 2015-12-31

 Criteria:
 No Criteria Specified

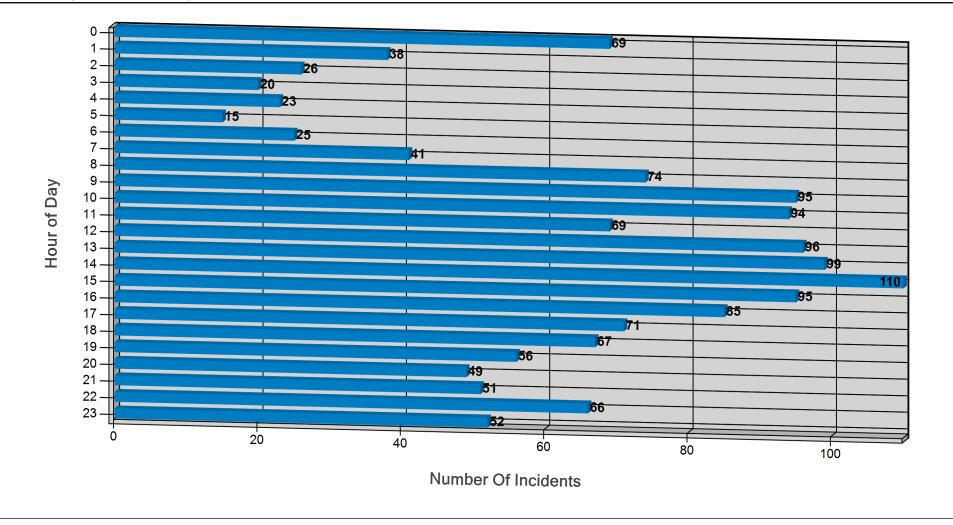
Frequency Distribution by Day of Week



 Date Range:
 2015-01-01 - 2015-12-31

 Criteria:
 No Criteria Specified

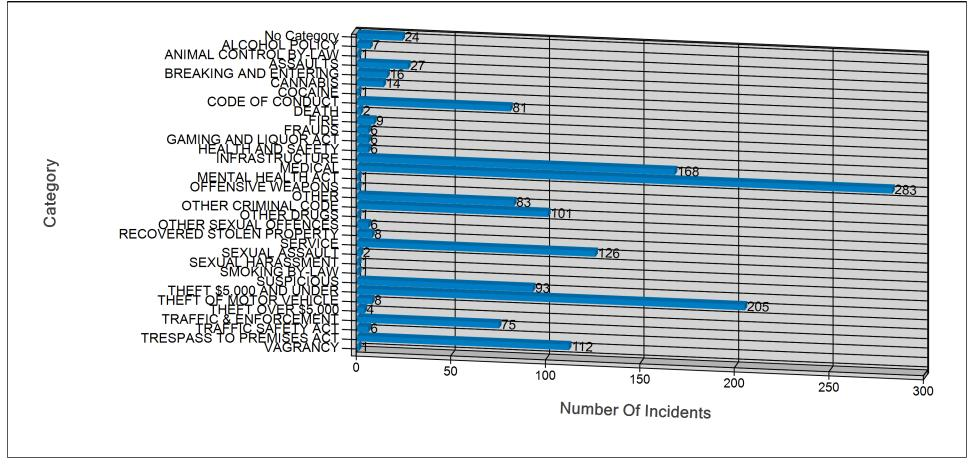
Frequency Distribution By Hour



 Date Range:
 2015-01-01 - 2015-12-31

 Criteria:
 No Criteria Specified

Number of Incidents by Category



 Date Range:
 2015-01-01 - 2015-12-31

 Criteria:
 No Criteria Specified

Number of Incidents by Classification

